WOODWORK MERIT BADGE WORKBOOK

This Scoutmaster Bucky Merit Badge Workbook is based off the current Scouts BSA Requirements.

Consider also using the Woodwork merit badge class preparation page for clarification and expections when participating in a Scoutmaster Bucky merit badge opportunity (online or in-person).

https://scoutmasterbucky.com/merit-badges/woodwork/

Scout's Name:
REQUIREMENT 1: Do the following:
REQUIREMENT 1 A: Explain to your counselor the most likely hazards you may encounter while participating in woodwork activities, and what you should do to anticipate, help prevent, mitigate, and respond to these hazards. Explain what precautions you should take to safely use your tools.
Most likely hazards
Anticipate hazards
Prevent hazards

Respond to hazards Precautions to take for safely using your tools		
Respond to hazards	Mitigate hazards	
	Despend to hazards	_6
Precautions to take for safely using your tools	Respond to nazarus	
Precautions to take for safely using your tools		
Precautions to take for safely using your tools		
Precautions to take for safely using your tools		
Precautions to take for safely using your tools		
Precautions to take for safely using your tools		
Precautions to take for safely using your tools		
Precautions to take for safely using your tools		
Precautions to take for safely using your tools		
Precautions to take for safely using your tools		
Precautions to take for safely using your tools		
Precautions to take for safely using your tools		
Precautions to take for safely using your tools		
Precautions to take for safely using your tools		1
	Precautions to take for safely using your tools	
<i>\(\)</i>		_6

REQUIREMENT 1 B: Show that you know first aid for injuries that couscratches, cuts, severe bleeding, and shock. Tell what precautions mu hearing, and explain why and when it is necessary to use a dust mask.	ıld occur while woodworking, ist be taken to help prevent	including splinters, loss of eyesight or
nearing, and explain why and when it is necessary to use a dust mask.		
Splinters, scratches, cuts		
Severe bleeding		
Shock		
3110CK		
		//
Precautions		


REQUIREMENT 1 C: Earn the <u>Totin' Chip</u> recognition.		
	·	
Adult Scout Leader Name	Phone	
Adult Scout Leader Signature	Date	Approved
REQUIREMENT 2: Do the following:		
	=	
REQUIREMENT 2 A: Describe how timber is grown, harvested, ar and sized.	nd milled. Tell how lun	nber is cured, seasoned, graded,
How timber is grown, harvested, and milled.		
How lumber is cured, seasoned, graded, and sized.		e

REQUIREMENT 2 B: Collect and label blocks of six kinds of wood useful in woodworking. Describe the chief qualities of each. Give the best uses of each.				
Type of wood	Qualities	Best uses		


REQUIREMENT 3: Do the following:

home or school.	e proper care, use, and storag	ie of all working tools and equ	ipment that you own or use at
Tool	Proper care	Use	Storage
		,	<u> </u>
REQUIREMENT 3 B: Sharpen	correctly the cutting edges of	two different tools.	
Tool Name		Tasks	
		Sharpened correctly	
		Sharpened correctly	
REQUIREMENT 4: Using a sa that you have squared and me	w, plane, hammer, brace, and asured from working drawings	bit, make something useful o	f wood. Cut parts from lumber
Used a saw	Used a plane Used a	hammer Used a brace	Used a bit


REQUIREMENT 5 : need to complete materials.	Create your your project	own woodw , and then l	orking proje ouild your p	ct. Begin by project. Keep	making work track of the	ing drawings time you s	s, list the mate spend and the	erials you will e cost of the
Time spent and cost of	the materials							
								10
REQUIREMENT 6:								
REQUIREMENT 6	A: Make work	ang drawings	s of a project	: needing bev	reled or round	ded edges ar	nd build it.	



REQUIREMENT 6 B: Make working drawings of a project needing curved or incised cuttings and build it.	



REQUIREMENT 6 C: Make working drawings of a project needing miter, dowel, or mortise and tenon joints and build it.	



REQUIREMENT 6 D: Make a cabinet, box, or something else with a door or lid fastened with inset hinges.
REQUIREMENT 6 E: Help make wooden toys for underprivileged children; OR help carry out a woodworking service
project approved by your counselor for a charitable organization.
REQUIREMENT 7: Talk with a cabinetmaker or finish carpenter. Learn about training, apprenticeships, career
opportunities, work conditions, work hours, pay rates, and union organization that woodworking experts have in your area.